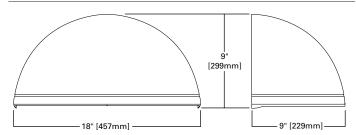
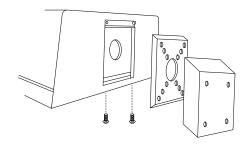
MCGRAW-EDISON®

DIMENSIONS



HOOK-N-LOCK MOUNTING (Mounting attachment included. J-Box not included)



DESCRIPTION

The Credenza wall sconce full cutoff wall luminaire has a traditional style of spherical form with geometrical symmetry and balance that gives a blended form to complement site design. U.L. listed and CSA Certified for wet locations in down mounting applications and damp location in up mounted applications.



In downlight applications only

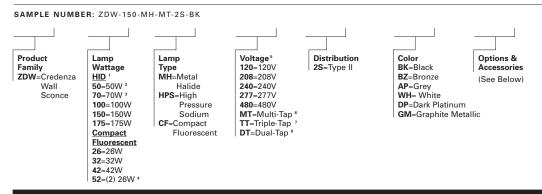


ZDW CREDENZA WALL SCONCE

50-175W High Pressure Sodium Metal Halide 26-52W Compact Fluorescent

FULL CUTOFF WALL MOUNT LUMINAIRE

ORDERING INFORMATION



F=Single Fuse (120, 277 or 347V) FF=Double Fused (208, 240 or 480V) P=Button Type Photocontrol (Specify Voltage) TR=Tamper Resistant Screw (Door and Mounting Plate) L=Lamp Included ¹⁰ Q=Quartz Restrike T4 Lamp 11, 12, 13, 14 EM=Emergency Quartz Restrike T4 Lamp w/ Time Delay Relay ^{11,12,13,14} EMI40-XXX=CFL Cold Weather Emergency Battery Pack (Must specify 120 or 277V) ^{15,16}

CF/EM-XXX=Emergency Battery Pack (Must specify 120 or 277V) 15,17

QMR=Quartz Restrike MR16 Lamp ^{13, 14, 18} EMMR=Emergency Quartz Restrike MR16 Lamp w/ Time Delay Relay ^{13, 14, 18}

EM/SC=Emergency Separate Circuit T4 Lamp

EM/SC/MR=Emergency Separate Circuit MR16 Lamp 18, 19

EM/SC/12V=Emergency Separate Circuit (12V)

- Housing is a two-piece design of die-cast aluminum
- Gasketed and zinc plated rigid steel mounting attachment fits directly to 4" J-Box or wall with "Hook-N-Lock" mechanism for quick installation
- All optical modules utilizes high performance 95% reflective sheet
- Die-cast door mounted with, 1/8" heat- and impact-resistant clear tempered glass lens, with internal plated steel clips and sealed with EPDM gasketing. Hinged door secured in place via two (2) captive fasteners
- HID luminaires supplied with high power factor ballast with Class H insulation. Fluorescent luminaires feature program start, high efficient multi-voltage 50/60Hz ballast with -18°C (0°F) minimum starting
- Durable polyester powder coat finish
- U.I. listed for wet locations. CSA certified
- 18 lbs. (8 kgs.)

Approximate net weight:

NOTES: 1 All lamps are medium-base. 2 Available only in 120 or 277V and Dual-Tap. 3 Not available in 480V. 4 (2) 26W quad tube lamps only. 5 Product also available in non-US voltages and 50Hz for international markets. Consult factory for availability and ordering information. 6 Multi-Tap ballast is 120/208/240/277V wired